ACCOMMODATIONS SYMBOL LEGEND

* Twin Beds do not convert to a King Bed

E E

且

- ➤ King Bed does not convert to Twin Beds
- ★ 2 Twin Beds (convert to King) and Single Sofa Bed • 2 Twin Beds (convert to King) and 1 Upper Pullman
- 2 Twin Beds (do not convert to King) and 1 Upper Pullman
- ♦ King Bed (does not convert to Twin Beds) and Single Sofa Bed
- 2 Twin Beds (convert to King) and 2 Upper Pullmans
 2 Twin Beds (convert to King), Single Sofa Bed and 1 Upper Pullman
- Interconnecting staterooms (ideal for families and groups of friends) U Unisex Wheelchair Accessible Restroom
- All accommodations are non-smoking.

Stateroom features and layouts may vary. Deck plan is subject

Accessible staterooms are available for guests with disabilities. For details, please contact: For US guests: Call Guest Access Services at 1-800-438-6744 ext. 70025, or visit

https://www.carnival.com/about-carnival/special-needs.aspx For Australia and New Zealand guests: Call the Carnival

Reservations Department, Guest Services; Australia 13 31 94; New Zealand 0800 442 095.



4A 4B 4C 4D 4E 4F Interior

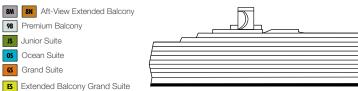
Interior with Picture Window (obstructed views) 4K Interior with Window (obstructed views)

Cloud 9 Spa Accommodations 45 Interior 8P Balcony 55 Suite


6A Ocean View

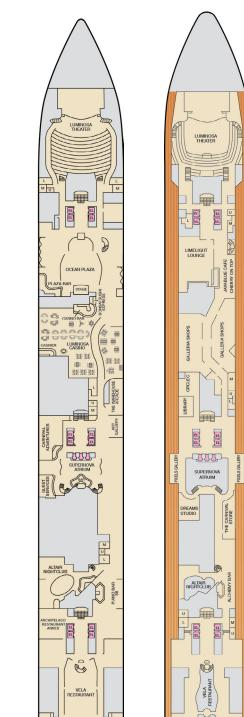
8A 8B 8C 8D 8E 8F Balcony

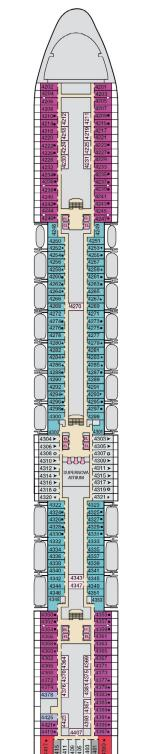
8J Extended Balcony

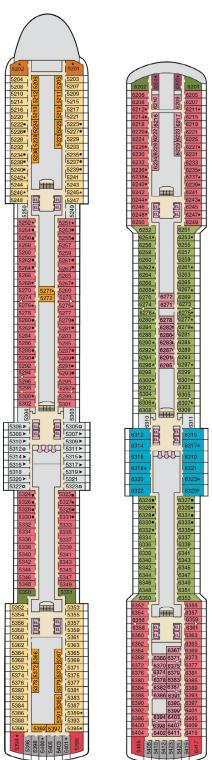


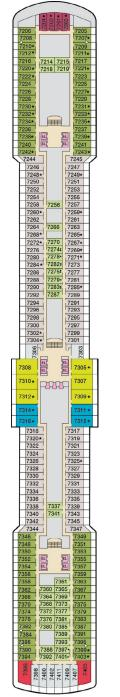
Gross Tonnage: 92,720 Length: 964 feet Beam: 106 feet Cruising Speed: 22 Knots Guest Capacity: 2,260 (Double Occupancy) Total Staff: 926 Registry: The Bahamas

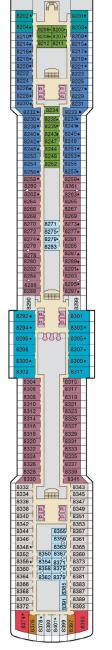












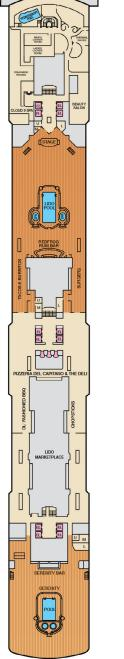
98 Premium Balcony

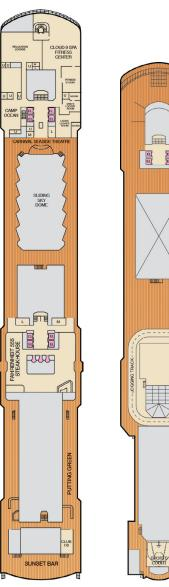
Junior Suite

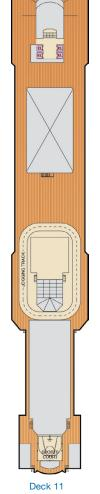
os Ocean Suite

Grand Suite

W Grand Vista Suite









Deck 1

Deck 2

Deck 3





Deck 4







Deck 9

Deck 10



- ★ 2 Twin Beds (convert to King) and Single Sofa Bed
- 2 Twin Beds (convert to King) and 1 Upper Pullman
- 2 Twin Beds (do not convert to King) and 1 Upper Pullman
- King Bed (does not convert to Twin Beds) and Single Sofa Bed
- 2 Twin Beds (convert to King) and 2 Upper Pullmans
- Restrooms, Elevators, Lifts and other Accessible Areas ■ 2 Twin Beds (convert to King), Single Sofa Bed and 1 Upper Pullman
- Connecting staterooms (ideal for families and groups of friends) Fully Accessible Staterooms (FAC)
- U Unisex Wheelchair Accessible Restroom ■ Fully Accessible Staterooms – Single Side Approach (FAC-SSA) All accommodations are non-smoking.
 - Ambulatory Accessible Staterooms (AAC)

--- Accessible Routes including Ramps

Stateroom features and layouts may vary. Deck plans subject to change.

DECK PLANS

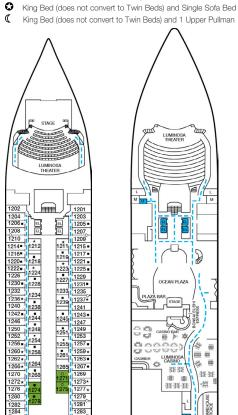
For specific ship accessibility features, please contact:

For US quests: Call Guest Access Services at 1-800-438-6744 ext. 70025. or visit https://www.carnival.com/about-carnival/special-needs.aspx

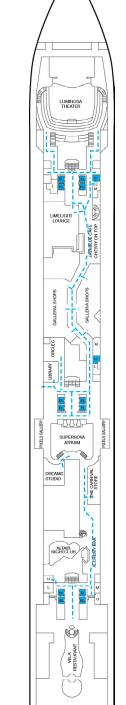
For Australia and New Zealand guests: Call the Carnival Reservations Department, Guest Services: Australia 13 31 94; New Zealand 0800 442 095.

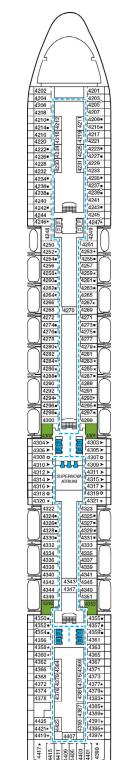


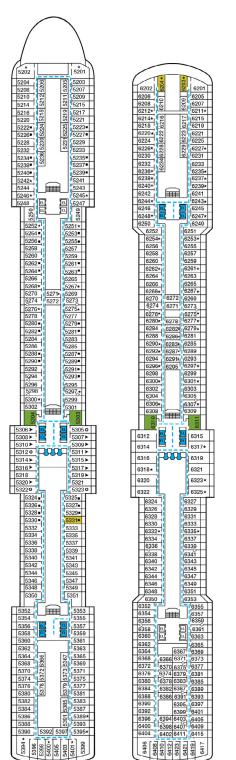
Gross Tonnage: 92,720 Length: 964 feet Beam: 106 feet Cruising Speed: 22 Knots Guest Capacity: 2,260 (Double Occupancy) Total Staff: 926 Registry: The Bahamas

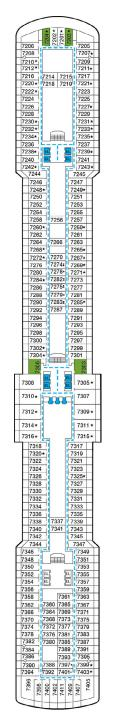


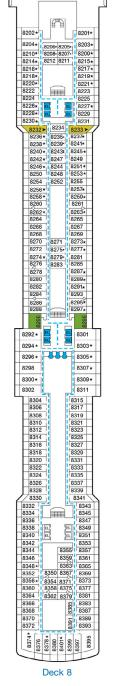


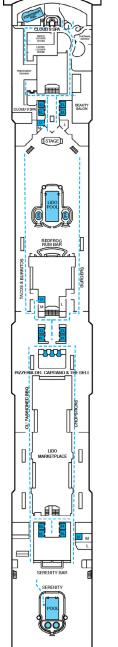


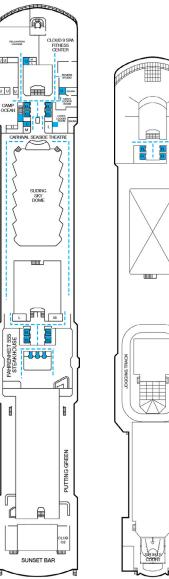


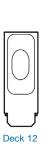












1279 1281 1283 1286 1287 1289

1297* 1299* 1301* 1303* 1305* 1307* 1309* 1311*

1296 1298* FI EL

1298* | FI
13004 | 1302
1306* | 1310
1318 | 1310
1318 | 1314
1318 | 1320 | 1322 | 1324 | 1324

S.

Deck 4

Deck 11

Deck 10

CARNIVAL LUMINOSA

DECK PLAN & ACCOMMODATIONS